

4-612







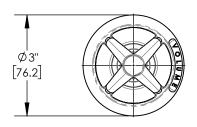
## PRODUCT FEATURES

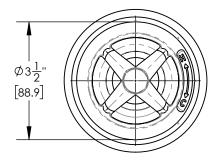
- Style: Transitional
- Collection: Works
- Temperature Controlled Thermostatic
- Cross Handle

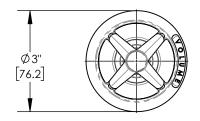
## ■ TECHNICAL DETAILS

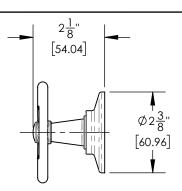
ADA Compliance: Yes Access Hole: 3" x 13" Number of Handles: 3 Handle Spread 5" Top Handle Turn Angle: Quarter Turn Bottom Handle Turn Angle: 115° Installation Type: Wall Mounted Primary Material: Brass Valve Material: Ceramic

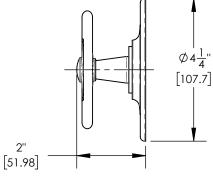
## PRODUCT DIMENSIONS

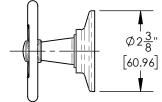






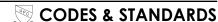






www. phylrich.com

1261 Logan Avenue, Costa Mesa, California 92626. Phone: 714.361.4800 Fax: 714.617.3120



ASME A112.181/ CSA B1251, ASME 112.18.2/ CSA B125.2, ANSI NSF, CEC